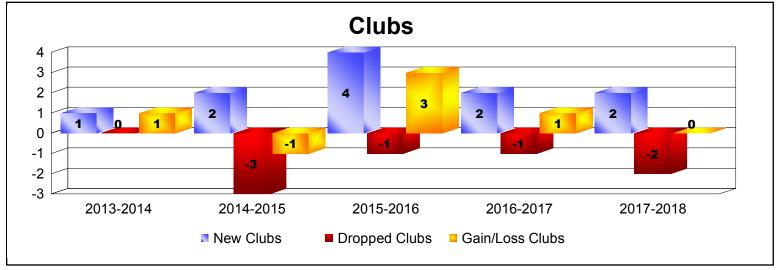
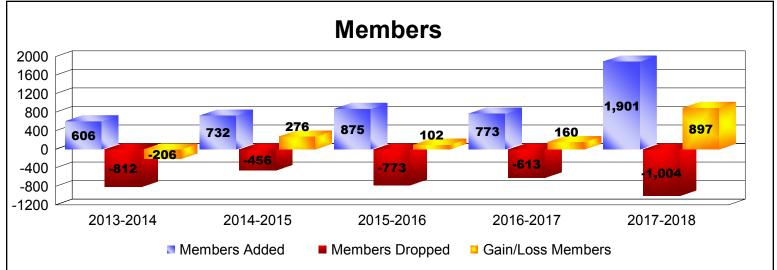
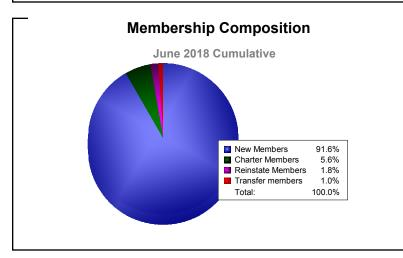
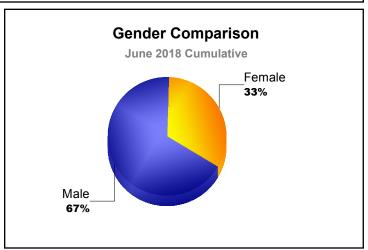
District 300C3 As of June 2018 Cumulative

Year	New Clubs	Dropped Clubs	Gain/ Loss Clubs	New Members	Charter Members	Reinstate Members	Transfer Members	Total Member Added	Total Members Dropped	Gain/ Loss Members
2013-2014	1	0	1	537	40	20	9	606	-812	-206
2014-2015	2	-3	-1	625	74	24	9	732	-456	276
2015-2016	4	-1	3	660	145	45	25	875	-773	102
2016-2017	2	-1	1	632	95	30	16	773	-613	160
2017-2018	2	-2	0	1741	106	35	19	1901	-1004	897
Average	2	-1	1	839	92	31	16	977	-732	246









MBR0065 Page 1 of 1 8/27/2018 9:23:04AM